

GREENFIRE GF1500L CONTEMPORARY GAS FIRE





Regency Greenfire™ GF1500L gas fire shown with clean edge finish.



*when installed with a short horizontal flue kit on LP

STANDARD FEATURES

- Wide landscape fire with driftwood log set
- Realistic ceramic glowing ember bed
- Black enamel reflective side panels
- 3-speed fan
- Electronic ignition
- RF Remote control
- Room sealed direct vent
- Nominal maximum gas consumption: 50 MJ NG / 49 MJ LPG / 44 MJ ULPG
- Output: 10.4 kW NG / 10.5 kW LPG/ 9.6 kW ULPG

The Regency Greenfire™ provides an immense linear view of the best in class flame and log package that Regency currently offers. Perfect for contemporary spaces and open concept living areas, heat is distributed throughout the home with maximum efficiency. The black enamel reflective panels further accentuate the fire – drawing friends and family closer to stay a while longer.

OPTIONS

- Contemporary door frame & fascia in black or brushed stainless steel (1359 mm x 552.5 mm)
- Premium glass fascia in black (1460.5 mm x 654 mm)
- Clean edge finish option (no fascia required)
- Optional trim kit for clean front finish
- Black or stainless steel inner door frame to mix and match
- Optional framing kit
- NG or LPG/ULPG conversion kits
- Horizontal or vertical flue options
- AstroCap™ Venting System for horizontal termination
- Heat distribution kit & air duct to distribute heat to other rooms (see page 4)

DESIGN OPTIONS



Clean edge finish (no fascia)
WIDTH: 1267 mm HEIGHT: 459 mm



Door frame and fascia in black
WIDTH: 1359 mm HEIGHT: 552.5 mm




Door frame and fascia in brushed stainless steel WIDTH: 1359 mm HEIGHT: 552.5 mm






Glass fascia in black with brushed stainless steel inner door frame
WIDTH: 1460.5 mm HEIGHT: 654 mm

FINISHES



Black



Brushed Stainless Steel

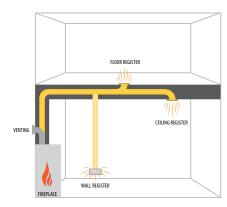


Black Glass

SPECIFICATIONS

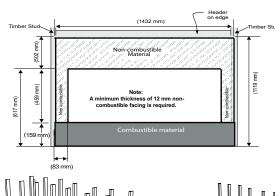
0

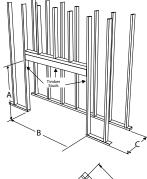
HEAT DISTRIBUTION KIT

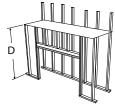


Increase the effectiveness of your fireplace by dispersing warm air from the fireplace to remote locations in the same room or other rooms in your home.

FRAMING







Framing GF1500L

\\C'	А	1095 mm
	В	1394 mm
,,,,,,,,,,,,,,,,,,,,,,,,,,,,,,,,,,,,,,,	С	568 mm
	D	1225 mm
	E	1460 mm
F	F	2065 mm

These are guidelines only, subject to change without notice. Always refer to the actual product manual that comes with your unit for specific, current dimensions and clearances.

Fireplace Products Australia Pty Ltd.

1 Conquest Way, Hallam VIC 3803 Australia

Phone: 1 800 081 978 Fax: 03 979 97822

Distributor WA Air Group Australia

28 Division St. Welshpool WA 6106 Australia

Phone: 08 9350 2200

Distributor NZ Aber Holdings Ltd

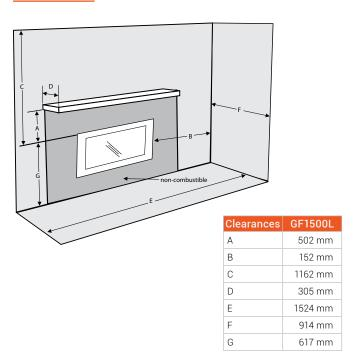
17 Mainstreet Place, PO Box 10095, Te Rapa Hamilton 3241 New Zealand Phone: 64 7849 7585

Email: sales@regency-fire.com.au

Disclamer: Appearance of flames varies with installation and fuel type. *Star ratings vary based on flue type and configuration.

© 2015 FPI Fireplace Products International Ltd. Regency and Greenfire™ is registered or proprietary trademark of FPI Fireplace Products International Ltd. All rights reserved. (11/15)

CLEARANCES



for your nearest dealer visit: www.regency-fire.com.au or call 1 800 081 978

your Regency dealer